INDEX		GEI	
SHEET NO.	SUBJECT - TEMPORARY PEDESTRIAN ACCESS ROUTES		Sig 4 ir mir
1	Index and General Notes	2. /	An
2	Pedestrian Detour Corner Closure		sup
3	Pedestrian Detour Crosswalk Closure		ΜL
4	Pedestrian Detour Full Block Closure	3. /	
5	Pedestrian Detour Multi-Block Closure		of
6	Pedestrian Detour Midblock Closure		peo Au
7	Pedestrian Detour Midblock Closure with Temporary Crossing	t	ten
8	Pedestrian Diversion, Streetside at Intersection		auc dire
9	Pedestrian Diversion, Right-of-way Side		un
10	Temporary Curb Ramps	4. 1	
11	Temporary Pedestrian Channelizers		be
		5	Tyj cha

## IERAL NOTES:

igns, railings, or other objects may protrude a maximum of inches into the walkway clear area when located 27 inches inimum above the walkway surface.

ny construction signs placed in the sidewalk shall include upports with detectable edging in accordance with Part 6 of the UTCD.

udible information devices, when specified, shall be a minimum 15 ft apart and may be mounted on channelizing devices, edestrian channelizers, or on an independent support post. udible information devices shall not reduce the width of a emporary pedestrian access route to less than 4 ft. Placement of udible information devices shall be as shown on the plans or as irected by the Engineer.

edestrian traffic signal displays controlling closed crosswalks shall e covered or deactivated

ype A flashing warning lights may be omitted on pedestrian nannelizers that support signs and closed sidewalks during daytime only closures.


6. Construction signs shall not reduce the available width of a temporary pedestrian access route to less than 4 ft.

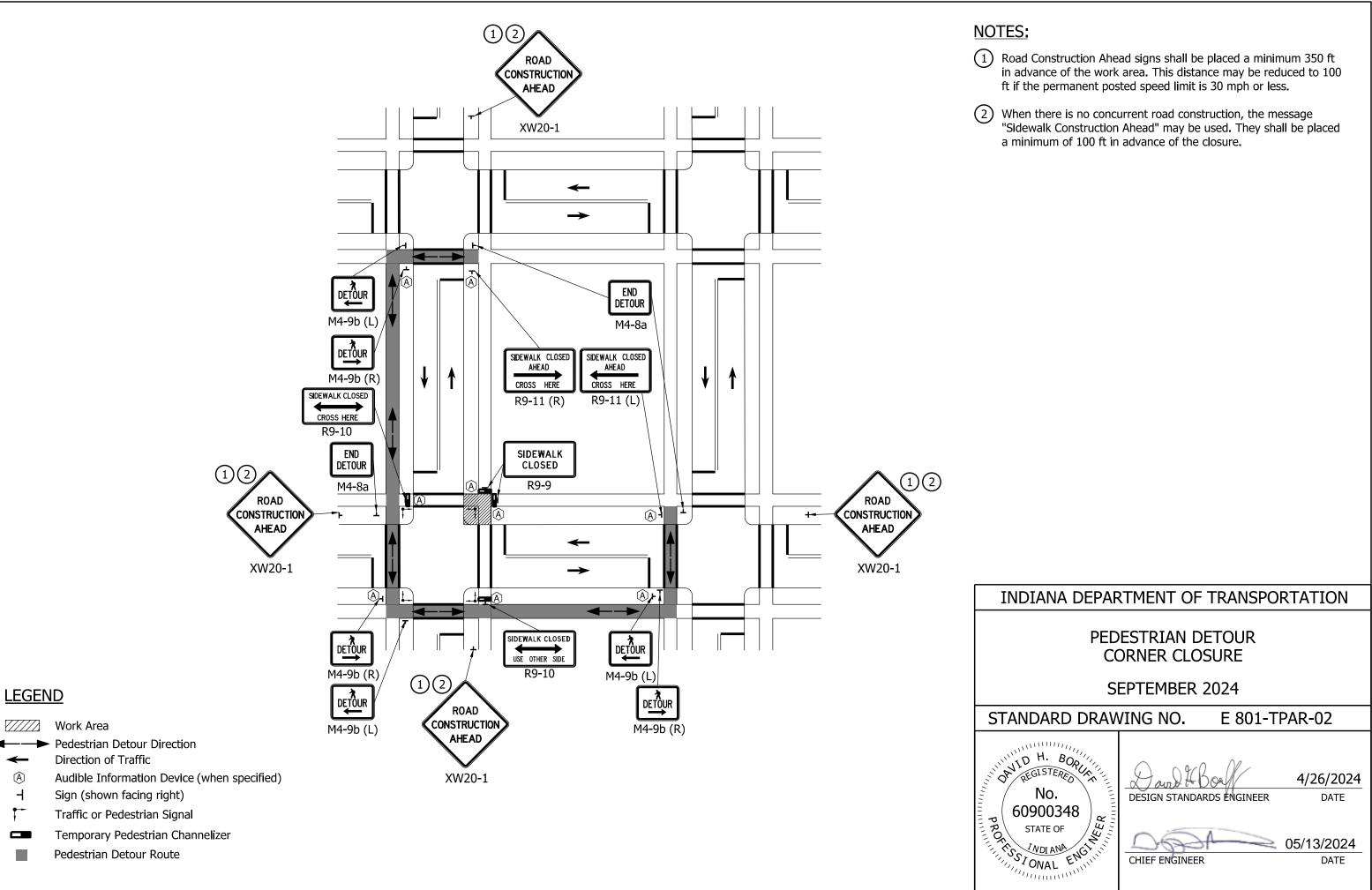
# INDIANA DEPARTMENT OF TRANSPORTATION

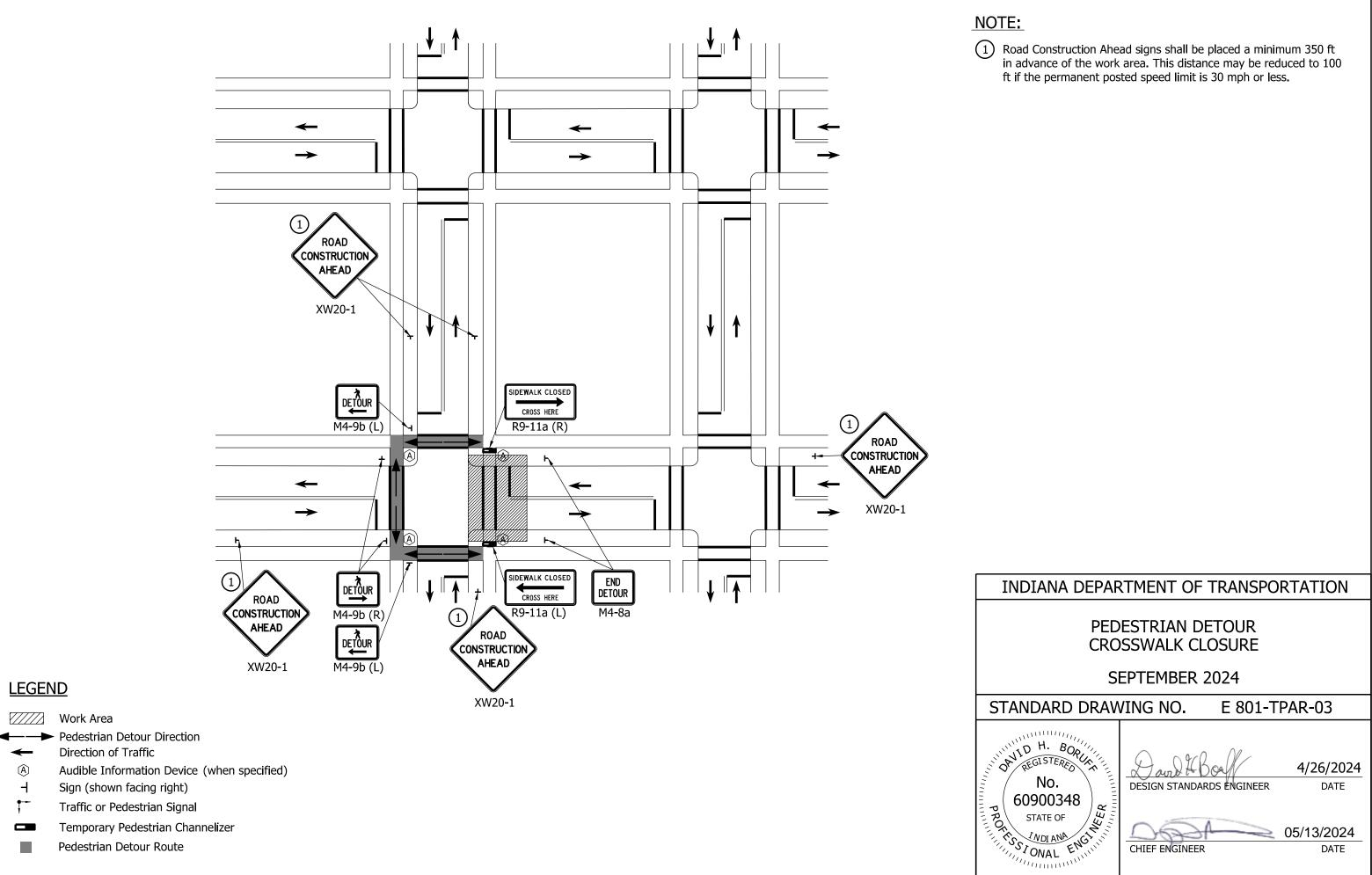
## **INDEX AND GENERAL NOTES**

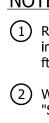
## SEPTEMBER 2024

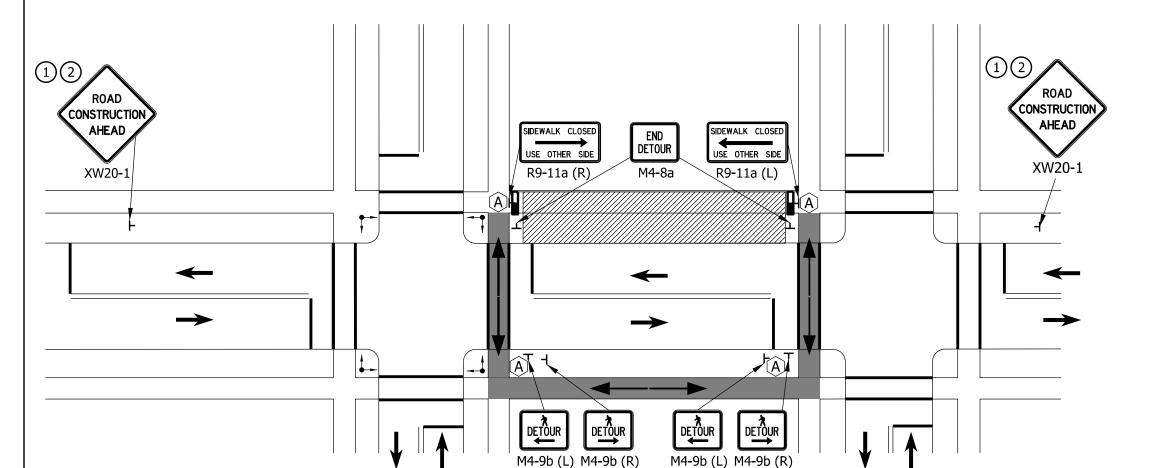
## STANDARD DRAWING NO. E 801-TPAR-01











LEGEN	<u>ND</u>
	Work Area
←>	<ul> <li>Pedestrian Detour Direction</li> </ul>
←	Direction of Traffic
Â	Audible Information Device (when specified)
-	Sign (shown facing right)
•••	Traffic or Pedestrian Signal
	Temporary Pedestrian Channelizer
	Pedestrian Detour Route

## NOTES:

(1) Road Construction Ahead signs shall be placed a minimum 350 ft in advance of the work area. This distance may be reduced to 100 ft if the permanent posted speed limit is 30 mph or less.

2 When there is no concurrent road construction, the message "Sidewalk Construction Ahead" may be used. They shall be placed a minimum of 100 ft in advance of the closure.


3. The Contractor shall coordinate any on-street parking restrictions with the local public agency.

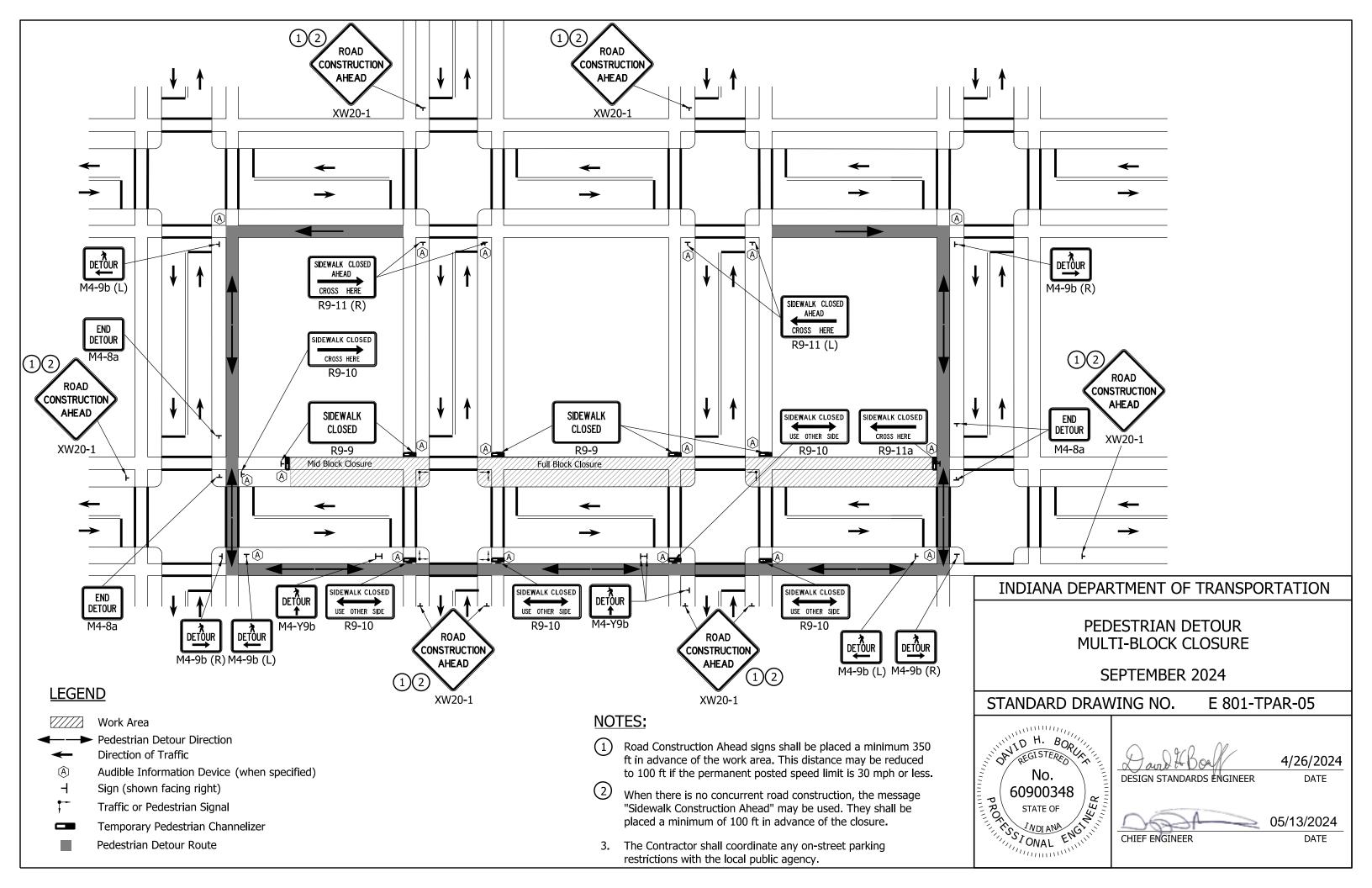
# INDIANA DEPARTMENT OF TRANSPORTATION

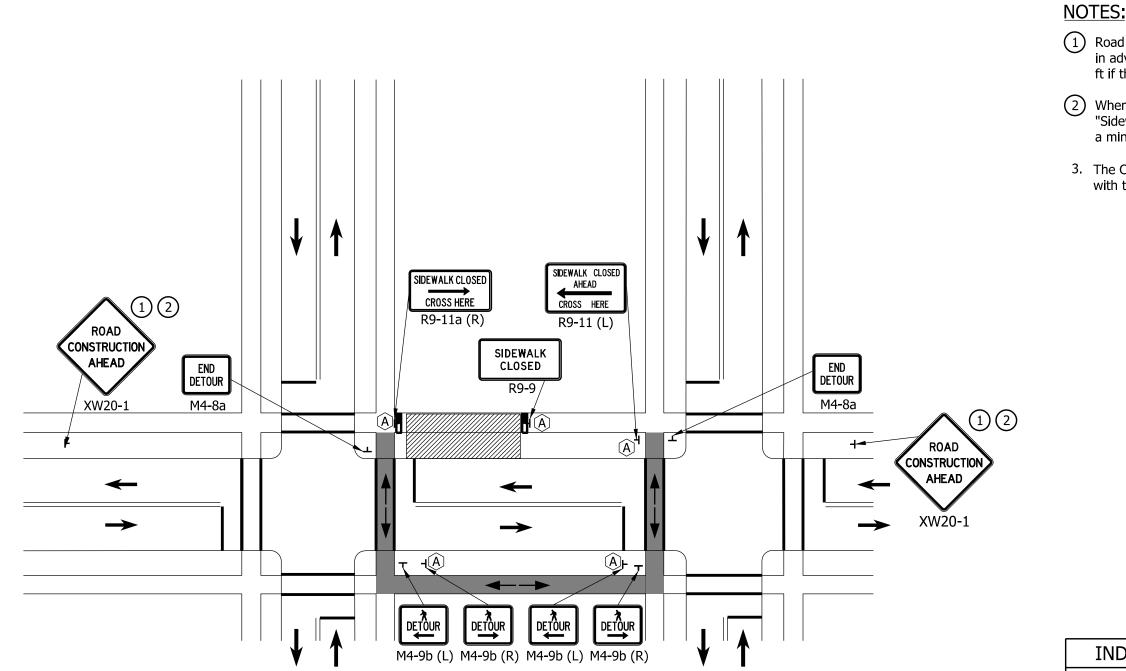
## PEDESTRIAN DETOUR FULL BLOCK CLOSURE


# SEPTEMBER 2024

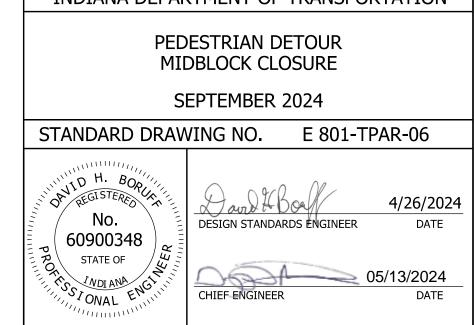
## STANDARD DRAWING NO. E 801-TPAR-04









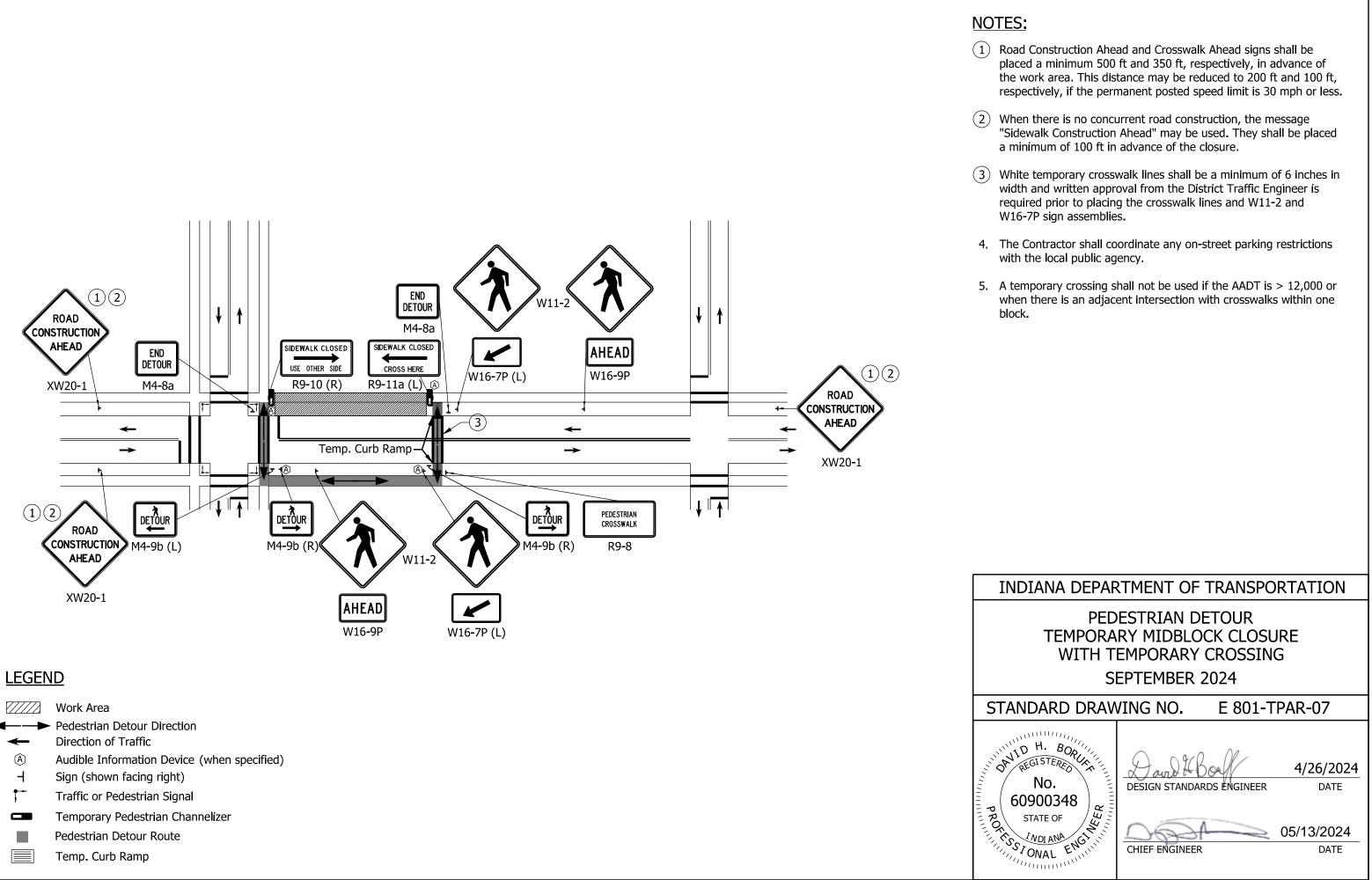


(1) Road Construction Ahead signs shall be placed a minimum 350 ft in advance of the work area. This distance may be reduced to 100 ft if the permanent posted speed limit is 30 mph or less.

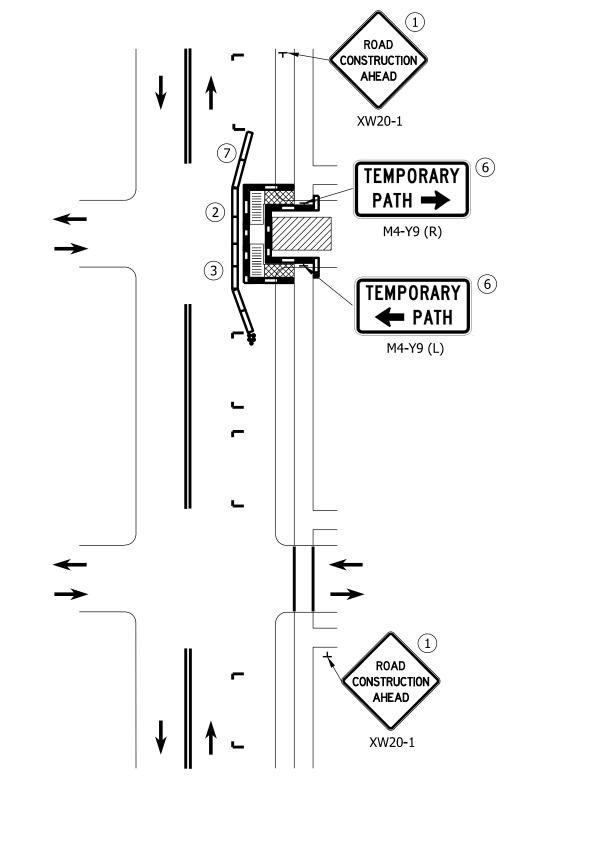
2 When there is no concurrent road construction, the message "Sidewalk Construction Ahead" may be used. They shall be placed a minimum of 100 ft in advance of the closure.

3. The Contractor shall coordinate any on-street parking restrictions with the local public agency.

# INDIANA DEPARTMENT OF TRANSPORTATION



# NOTES:



## LEGEND

8



Crash Cushion (when specified)

(1) Road construction ahead signs shall be placed a minimum 350 ft in advance of the work area. The distance may be reduced to 100 ft if the permanent posted speed limit is 30 mph or less.

(2) See E 801-TCTC Series for temporary road closure signage.

(3) For nighttime closures, Type A Flashing warning lights shall be used on barricades that support signs and close sidewalks.

4. Type 2 Temporary Traffic Barrier shall be used in addition to the temporary pedestrian channelizer, if the posted speed limit is 35 mph or greater.

5. Any pedestrian devices used to provide positive protection (traffic or hazard) for pedestrians or workers shall be Type 2 Temporary Traffic Barrier.

(6) When specified, M4-Y9 signs shall be 24" x 12" with 3 inch C series font and a 6" x 4" arrow.


(7) See Standard Drawing series 801-TCCB for Temporary Traffic Barrier flare rate.

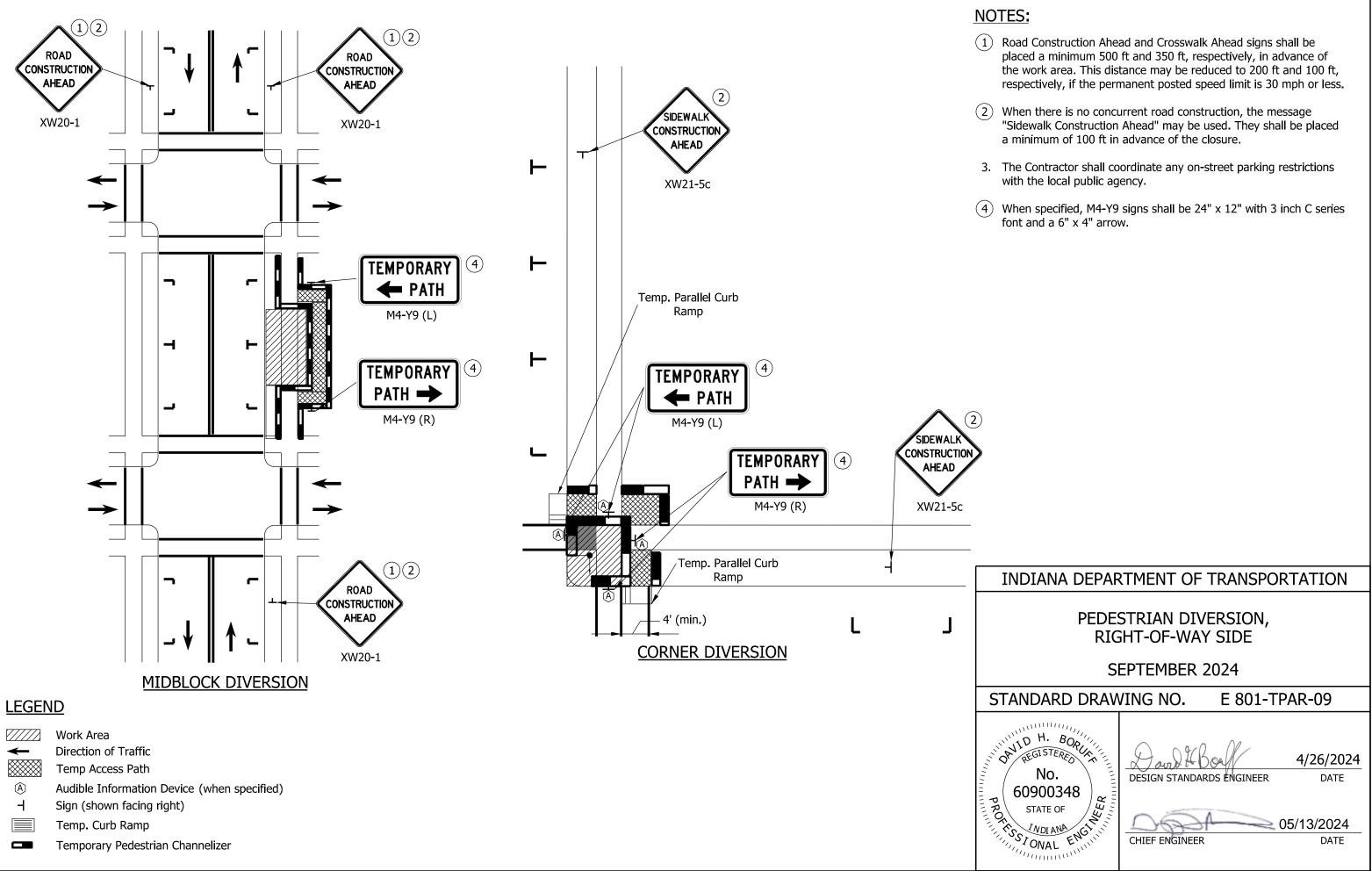
## INDIANA DEPARTMENT OF TRANSPORTATION

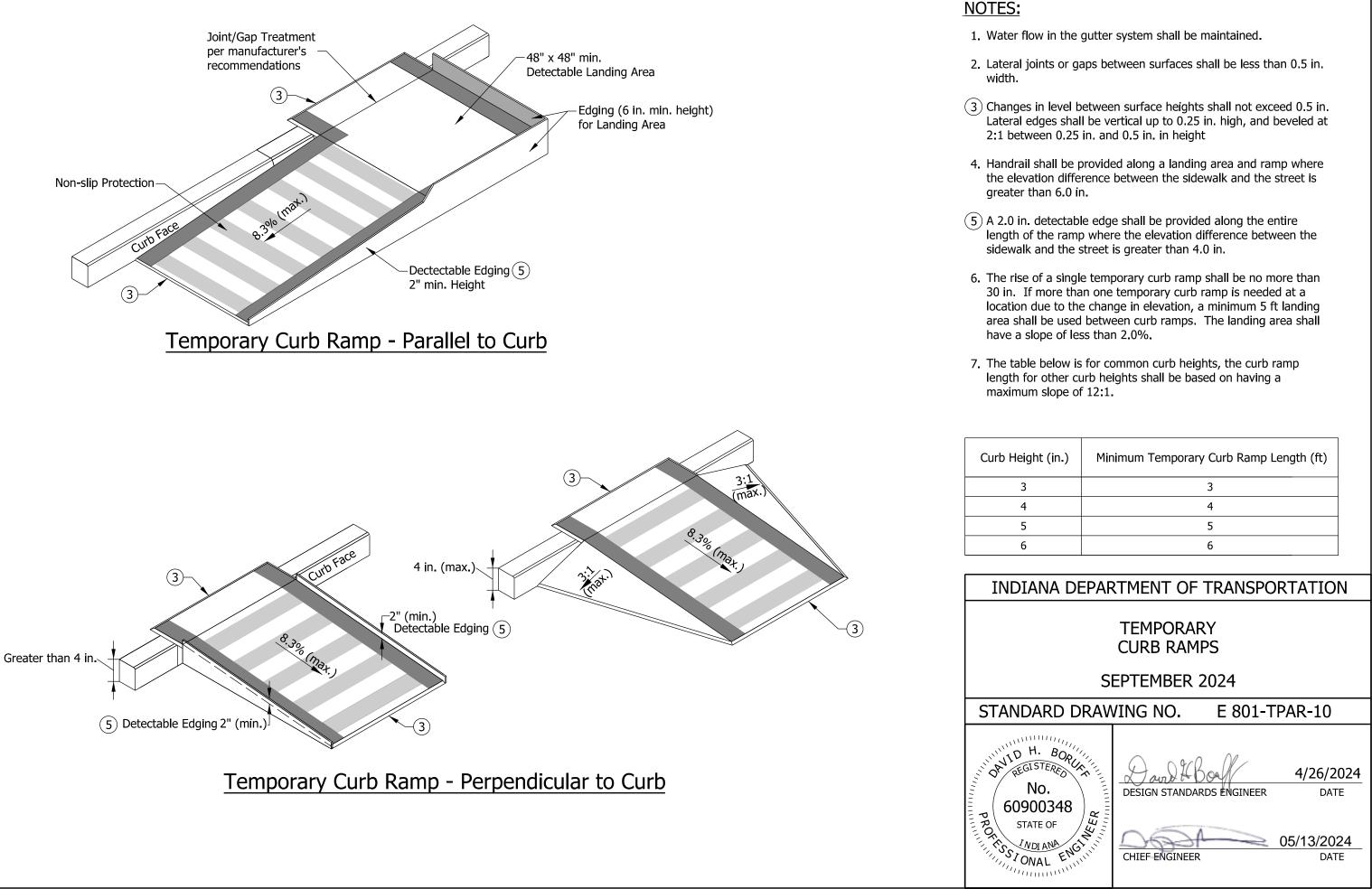
## PEDESTRIAN DIVERSION, STREETSIDE AT INTERSECTION

## SEPTEMBER 2024

### STANDARD DRAWING NO. E 801-TPAR-08







b Height (in.)	Minimum Temporary Curb Ramp Length (ft)
3	3
4	4
5	5
6	6



